

- Ideal for 916.50 MHz Transmitters
- Very Low Insertion Loss
- Quartz Stability
- Ultra Miniature Ceramic SMD Package (QCC8C)
- Complies with Directive 2002/95/EC (RoHS Compliant)

SR5004

Absolute Maximum Rating (Ta=25°C)							
Parameter		Rating	Unit				
CW RF Power Dissipation	Р	0	dBm				
DC Voltage	$V_{ m DC}$	±30	V				
Operating Temperature Range	T_{A}	-10 ~ +60	°C				
Storage Temperature Range	$T_{ m stg}$	-40 ~ +85	°C				

Electronic Characteristics								
Parameter		Sym	Minimum	Typical	Maximum	Unit		
Frequency (25°C)	Nominal Frequency	f _c	NS	916.50	NS	MHz		
	Tolerance from 916.50 MHz	Δf_c	-	-	± 150	KHz		
Insertion Loss		IL	-	1.5	2.2	dB		
Quality Factor	Unloaded Q-Value	Q_u	-	10,020	-	-		
	50Ω Loaded Q-Value	$Q_{\scriptscriptstyle L}$	-	1,500	-	-		
Temperature Stability	Turnover Temperature	To	25	-	55	°C		
	Turnover Frequency	f _o	-	f_c	-	KHz		
	Frequency Temperature Coefficient	FTC	-	0.032	-	ppm/°C2		
Frequency Aging	Absolute Value during the First Year	$ f_A $	-	-	10	ppm/yr		
DC Insulation Resistance Between any Two Pins		-	1.0	-	-	ΜΩ		
RF Equivalent RLC Model	Motional Resistance	$R_{\scriptscriptstyle M}$	-	19	29	Ω		
	Motional Inductance	L _M	-	31.0132	-	μН		
	Motional Capacitance	$C_{\scriptscriptstyle M}$	-	0.9734	-	fF		
	Shunt Static Capacitance	Co	1.8	2.1	2.4	pF		

NS = Not Specified

Note:

- The frequency f_c is the frequency of minimum IL with the resonator in the specified test fixture in a 50Ω test system with VSWR ≤ 1.2:1.
- 2. Unless noted otherwise, case temperature TC = +25°C±2°C.
- 3. Frequency aging is the change in fC with time and is specified at +65°C or less. Aging may exceed the specification for prolonged temperatures above +65°C. Typically, aging is greatest the first year after manufacture, decreasing in subsequent years.
- Turnover temperature, T0, is the temperature of maximum (or turnover) frequency, f0. The nominal frequency at any case temperature, TC, may be calculated from: f = f_o [1 - FTC (T_O - T_C)²].
- 5. This equivalent RLC model approximates resonator performance near the resonant frequency and is provided for reference only. The capacitance C_0 is the measured static (nonmotional) capacitance between input terminal and ground or output terminal and ground.

- The measurement includes case parasitic capacitance.
- 6. Derived mathematically from one or more of the following directly measured parameters: f_c , IL, 3 dB bandwidth, f_C versus T_C , and Co.
- The specifications of this device are based on the test circuit shown above and subject to change or obsolescence without notice.
- Typically, equipment utilizing this device requires emissions testing and government approval, which is the responsibility of the equipment manufacturer.
- Our liability is only assumed for the Surface Acoustic Wave (SAW) component(s) per se, not for applications, processes and circuits implemented within components or assemblies.
- For questions on technology, prices and delivery, please contact our sales offices or e-mail to sales@vanlong.com.

Phone: +86 (10) 5820-3910 Fax: +86 (10) 5820-3915 Email: sales@vanlong.com Web: http://www.vanlong.com



Nom (mm)

1.20

1.35

5.00

5.00

Connection

Terminal 1

Terminal 2 Case-Ground

NC

Dimensions

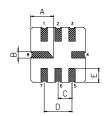
Ε

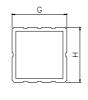
F

G

Н

Package Dimensions (QCC8C)







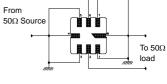
Marking



- 1. R5004 Part Code
- Frequency in MHz

Y: Last digit of year WW: Week No.

3. Date Code:



Equivalent LC Model

Electrical Connections

Terminals

6

4,8 1,3,5,7

Package Dimensions

Dimensions Nom

Α

В

С

D

Nom (mm)

2.08

0.60

1.27

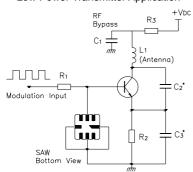
2.54

Equivalent LC Model and Test Circuit

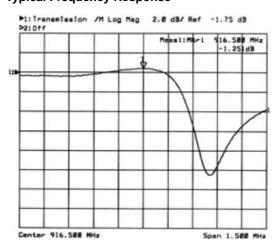
Test Circuit

Typical Application Circuit

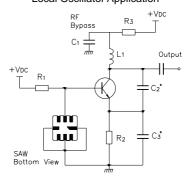
Low Power Transmitter Application



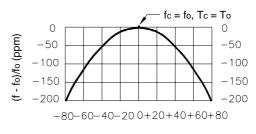
Typical Frequency Response



Local Oscillator Application



Temperature Characteristics



 $\Delta T = Tc - To (°C)$

The curve shown above accounts for resonator contribution only and does not include oscillator temperature characteristics.

Phone: +86 (10) 5820-3910

Fax: +86 (10) 5820-3915

Email: sales@vanlong.com

Web: http://www.vanlong.com